# Nursing Guide for Managing Side Effects to Drug-resistant TB Treatment









This publication was made possible through a collaboration of the International Council of Nurses (ICN) TB/MDR-TB Project and the Curry International Tuberculosis Center (CITC) at the University of California, San Francisco (UCSF).

The ICN TB/MDR-TB Project is supported by a United Way Worldwide grant made possible by the generosity of the Lilly Foundation on behalf of the Lilly MDR-TB Partnership. The further development, pilot-testing, production, design, translation and dissemination of this *Nursing guide for managing side effects to drug-resistant TB treatment* is supported by the Stop TB Partnership's TB REACH initiative and is funded by the Government of Canada and the Bill & Melinda Gates Foundation.

CITC/UCSF is funded through Centers for Disease Control and Prevention (CDC) Cooperative Agreement NU52PS910163-01-00 which has supported the development, production, design and US distribution of this guide in partnership with ICN. The views expressed in written materials or publications do not necessarily reflect the official policies of the Department of Health and Human Services, nor does the mention of trade names, commercial practices, or organizations imply endorsement by the U.S. Government.

Field testing of this guide in Tanzania and Indonesia as well as translation into Bahasa Indonesia were funded by the Global Health Bureau, Office of Infectious Disease, US Agency for International Development (USAID) through Challenge TB under the terms of Agreement No. AID-OAA-A-14-00029 and in partnership with the KNCV Tuberculosis Foundation and the American Thoracic Society. This contribution to the guide is made possible by the generous support of the American people through US-AID. The contents of this guide do not necessarily reflect the views of USAID or the United States Government.

All rights, including translation into other languages, reserved. This work may be reprinted and redistributed, in whole or in part, without alteration and without prior written permission, provided the publication is properly cited.

Suggested citation: International Council of Nurses and Curry International Tuberculosis Center. Nursing guide for managing side effects to drug-resistant TB treatment. Geneva. 2018.

This product is available online at the following websites:

- www.icn.ch/what-we-do/projects/tbmdr-tb-project
- www.currytbcenter.ucsf.edu/products

ISBN: 978-92-95099-53-1

Design: Edi Berton Design www.ediberton.com

# Nursing guide for managing side effects to drug-resistant TB treatment

2018 Edition

#### **Authors**

**Ann Raftery**, MS, BSN, RN Curry International Tuberculosis Center, University of California, San Francisco, San Francisco, CA, USA

**Carrie Tudor**, PhD, MPH, BSN, RN International Council of Nurses, Geneva, Switzerland

Lisa True, MS, RN Curry International Tuberculosis Center, University of California, San Francisco, San Francisco, CA, USA

Catalina Navarro, BSN, RN Heartland National Tuberculosis Center, San Antonio, TX, USA

#### Acknowledgements

The authors of this guide wish to thank and acknowledge the contributions of those who provided incredible assistance in the development and piloting of the guide. The first iteration was field tested in 11 countries by more than 200 nurses who used the guide and provided us with invaluable feedback. We would like to thank the following individuals and organizations for their assistance in coordinating the field tests: Russian Nurses Association (Ms Natalia Serebrennikova and Ms Tatiana Fedotkina), China Nursing Association and Peking Union Medical College School of Nursing (Dr Zhao Hong and Dr Guo Aimin), Indonesia (National TB Program and Challenge TB KNCV Indonesia with Dr Astuti Nursasi), South Africa (Ms Sharon Fynn), Ghana National TB Control Programme (Dr Nii Nortey Hanson-Nortey), Zambia (Mr Jojo Mulenga Moyo), Thailand National TB Program (Dr Sirinapha Jittimanee), Uganda (Ms Namuyodi Damalie Waiswa), US-Mexico TB Binational Projects (Ms Catalina Navarro) and USA (Ms Lisa True).

The guide was translated into five languages for use in the pilot. We would like to acknowledge Ms Elena Ploetz and the Russian Nurses Association's TB Nurse Network for translation of the guide into Russian, Dr Zhao Hong and Dr Guo Aimin of the Peking Union Medical College School of Nursing for translation of the guide into Chinese, Ms Catalina Navarro of the Heart-land National Tuberculosis Center for translation of the guide into Spanish, Ms Baby Djojonegoro of the American Thoracic Society and the Indonesian DR-TB Nurses Workgroup for translation of the guide into Bahasa Indonesia, Mr Fernando Augusto Dias e Sanches of the Thorax Disease Institute, Federal University of Rio de Janeiro for translation into Portuguese, and Dr Sirinapha Jittimanee with the Thailand National TB Program for translation of the guide into Thai.

Last, but not least, we wish to provide thanks to the more than 200 frontline nurses caring for DR-TB patients who used the guide and provided us with very thoughtful feedback. We created this guide for you and for all nurses providing care and treatment to DR-TB patients around the world. **Thank you for all you do to improve the care of patients.** 

# **Table of Contents**

Abbreviations
Introduction
Gastrointestinal11
Nausea and Vomiting12
Gastritis
Diarrhea
Hepatoxicity
Musculoskeletal
Fatigue
Neurological
Optic Neuritis
Vestibular and Ototoxicity
Peripheral Neuropathy
Depression
Headache
Seizure
Hematological
Anemia
Thrombocytopenia
Renal Toxicity
Acute Renal Failure
Electrolyte Disturbances56
Endocrine
Hypothyroidism60
Dysglycemia62
Cardiac
QTc Prolongation
Hypersensitivity
Rash
Hypersalivation
References
Appendix A: Pain Assessment Method80
Appendix B: PHQ-9 Depression Screening Tool82
Appendix C: Peripheral Neuropathy Evaluation Tool
Appendix D: Side Effect Monitoring Checklist

# **Abbreviations**

ABC	Abacavir
Am	Amikacin
Amx/Clv	Amoxicillin/Clavulanate
ARVs	Antiretrovirals
AZT	Zidovudine
Bdq	Bedaquiline
BMI	Body mass index
BUN	Blood urea nitrogen
Cm	Capreomycin
Cfz	Clofazimine
CMV	Cytomegalovirus
CNS	Central Nervous System
CBC	Complete blood count
Cs	Cycloserine
d4T	Stavudine
ddl	Didanosine
Dlm	Delamanid
DR-TB	Drug-resistant tuberculosis
ECG	Electrocardiogram
EFV	Efavirenz
Emb	Ethambutol
Eto/Pto	Ethionamide/ Prothionamide
FQ	Fluoroquinolone
Gfx	Gatifloxacin
GI	Gastrointestinal
Hct	Hematocrit
Hgb	Hemoglobin
HgbA1C	Blood test used to diagnose diabetes and how well one's diabetes is controlled; this test provides the 8 – 12 week average blood glucose.

Imp/ClnImipenem/cilastatinInhIsoniazidINSTIsIntegrase strand transfer inhibitorsIVIntravenousKmKanamycinLFTLiver function testLfxLevofloxacinLzdLinezolidMfxMoxifloxacinMpmMeropenemNRTIsNucleoside reverse transcriptase inhibitorsNSAIDsNon-steroidal anti-inflammatory drugsNVPNevirapinePASPara-aminosalicylic acidPIsProtease inhibitors	
IVIntravenousKmKanamycinLFTLiver function testLfxLevofloxacinLzdLinezolidMfxMoxifloxacinMpmMeropenemNRTIsNucleoside reverse transcriptase inhibitorsNSAIDsNon-steroidal anti-inflammatory drugsNVPNevirapinePASPara-aminosalicylic acid	
KmKanamycinLFTLiver function testLfxLevofloxacinLzdLinezolidMfxMoxifloxacinMpmMeropenemNRTIsNucleoside reverse transcriptase inhibitorsNSAIDsNon-steroidal anti-inflammatory drugsNVPNevirapinePASPara-aminosalicylic acid	
LFTLiver function testLfxLevofloxacinLzdLinezolidMfxMoxifloxacinMpmMeropenemNRTIsNucleoside reverse transcriptase inhibitorsNSAIDsNon-steroidal anti-inflammatory drugsNVPNevirapinePASPara-aminosalicylic acid	
LfxLevofloxacinLzdLinezolidMfxMoxifloxacinMpmMeropenemNRTIsNucleoside reverse transcriptase inhibitorsNSAIDsNon-steroidal anti-inflammatory drugsNVPNevirapinePASPara-aminosalicylic acid	
LzdLinezolidMfxMoxifloxacinMpmMeropenemNRTIsNucleoside reverse transcriptase inhibitorsNSAIDsNon-steroidal anti-inflammatory drugsNVPNevirapinePASPara-aminosalicylic acid	
MfxMoxifloxacinMpmMeropenemNRTIsNucleoside reverse transcriptase inhibitorsNSAIDsNon-steroidal anti-inflammatory drugsNVPNevirapinePASPara-aminosalicylic acid	
MpmMeropenemNRTIsNucleoside reverse transcriptase inhibitorsNSAIDsNon-steroidal anti-inflammatory drugsNVPNevirapinePASPara-aminosalicylic acid	
NRTIsNucleoside reverse transcriptase inhibitorsNSAIDsNon-steroidal anti-inflammatory drugsNVPNevirapinePASPara-aminosalicylic acid	
NSAIDs     Non-steroidal anti-inflammatory drugs       NVP     Nevirapine       PAS     Para-aminosalicylic acid	
NVP     Nevirapine       PAS     Para-aminosalicylic acid	
PAS Para-aminosalicylic acid	
•	
PIs Protease inhibitors	
PQRST         Pain assessment method           (Precipitating, Quality, Region/radiation, Severity, Temporal)	/timing)
Pza Pyrazinamide	
Rif Rifampin	
Rfb Rifabutin	
RPV Rilpivirine	
RTV Ritonavir	
S Streptomycin	
SQV and SQV/r Saquinavir and sequinavir/ritonavir	
TDF Tenofovir	
TPV and TPV/r Tipranavir and tipranavir/ritonavir	
TMP/SMX         Trimethoprim/ sulfamethoxazole (Bactrim)	
Trd Terizidone	
TSH Thyroid-stimulating hormone	

# Introduction

Patients on treatment for drug-resistant tuberculosis (DR-TB) face many challenges, most notably difficult side effects such as nausea, hearing loss and fatigue that may impact the patient's quality of life, capacity to work and ability to continue activities of daily living. Recent studies have identified medication side effects as a major factor for patients stopping treatment prematurely. The 2017 WHO *Global TB Report* noted a continued crisis related to treatment outcomes for drug-resistant TB with only 54% of patients successfully completing treatment in 2014.



Nurses are frequently the first point of contact a patient will have when seeking health care and are the main cadre of health professionals worldwide delivering and/or overseeing a patient's daily directly observed treatment.

Nurses are often the first to hear of a patient's side effect(s) during TB treatment and therefore, are well positioned to intervene. In response to requests from nurses for additional nursing practice resource tools, this guide was developed to help nurses assess for and respond appropriately to side effects related to anti-TB medications. The guide is designed as a reference so nurses can quickly:

- 1. Identify symptoms that may indicate an anti-TB or anti-retroviral medication-related side effect;
- 2. Assess for severity as well as other potential contributors; and
- 3. Intervene appropriately to minimize patient discomfort, reduce side effect progression, and ultimately support successful treatment completion.

This guide was developed by nurses with experience in the clinical care and programmatic management of TB and DR-TB in both high- and low-resource settings. Nursing and DR-TB literature were reviewed to establish best practice nursing assessment and intervention guidance. Nurses caring for patients with DR-TB field tested the job aid and provided feedback which was used to inform final content and format.

#### How Information is Organized

The guide is organized into the major types of toxicities, the associated symptoms, possible offending medications, and the suggested nursing assessments and interventions. Some symptoms (e.g. nausea) may be associated with a number of underlying causes and may be mild, or a symptom of a more serious medical situation requiring urgent attention. The pathophysiology for medication-related fatigue and hypersalivation are unclear and these symptoms are not grouped under a specific type of toxicity. Additional information (comments) are provided for each toxicity to highlight relevant clinical information that may assist in management of side effects. Medications more strongly associated with the side effect appear in bold text. The appendices include tools nurses can use to more thoroughly assess patient complaints of pain, depression and neuropathy.

#### How to Use the Guide

The guide is a practical resource for nurses in inpatient, clinic and community settings and may be used in conjunction with local protocols. Some assessments and interventions may not be available or within the scope of practice in all settings; nurses should refer to local protocols when available to guide decision-making. The scope of this guide is limited to address management of medication-related side effects and does not address management of symptoms due to the disease itself or other important aspects of nursing care (such as addressing barriers to adherence). Additionally, the guide does not replace the need for training and mentoring for nurses caring for patients with DR-TB.

We encourage our nurse colleagues to continue to identify gaps in resource and training materials so that we can work to address the needs. Please contact the authors if you have questions.

# Notes

Nausea and Vomiting Gastritis Diarrhea

# Gastrointestinal / Nausea & Vomiting

### Symptoms

Nausea and/or vomiting

### Possible Offending Medications

Anti-TB:	ARVs:
Eto/Pto	RTV
PAS	d4T
Bdq	NVP
Inh	and most
Emb	others
Pza	
Amx/Clv	
Cfz	
Dlm	
Lzd	
Cs/Trd	

# **Nursing Assessment**

#### Observe for signs of:

- Hepatitis (fatigue, abdominal pain, yellowing of eyes and skin)
- GI bleeding (vomit with red blood or "coffee ground" appearance, abdominal pain, dizziness)
- Dehydration (dry/tenting of skin, sunken eyes, decreased urination, confusion)

#### Ask the patient:

- What medicines are you taking?
- When does the nausea or vomiting start?
- How often do you experience the nausea and/or vomiting and how long does it last?
- What makes it better or worse?
- How is your appetite?
- What have you had to eat/drink today?
- If vomiting, describe color and consistency

#### If significant vomiting, check:

- Vital signs, serum electrolytes and creatinine
- If febrile, refer for medical evaluation

**Seek urgent medical evaluation** when signs of hepatitis, GI bleeding or dehydration are observed.

#### **Counsel the patient:**

- Some nausea and vomiting is expected early in DR-TB treatment but will decrease over time
- Nutrition support strategies (e.g., good hydration; small, frequent meals; ginger drinks or sweets may help)
- · Relaxation techniques or other comfort measures

# When nausea and/or vomiting is considered troublesome to the patient, discuss with the doctor:

- Anti-emetic\* 30 min. before DR-TB medication
- Slow ramping up of suspect medication (Eto/Pto, PAS)
- Timing of suspect medication dose (larger dose at bedtime or different time of day)
- Anti-anxiety medication for anticipatory nausea
- Whether oral or IV rehydration needed if patient shows signs of dehydration
- · Whether electrolyte replacement is indicated

#### Comments

Nausea and/or vomiting may also occur with:

- Acute viral illness
- Hepatitis
- Gastritis or peptic ulcer
- Pancreatitis
- Disease of the gall bladder
- Disease of the bile ducts
- Lactose intolerance
- Acute renal failure
- Alcohol withdrawal
- Diabetic gastroparesis
- Pregnancy
- Bowel obstruction
- CNS TB
- Psychological factors (e.g., anxiety)

Patients with diabetes may have better results with promotility medication (e.g., metroclopramide).

#### Note:

\*If patient is taking Bdq or DIm, do not give ondanestron as an anti-emetic as it may prolong QTc.

# Gastrointestinal / Gastritis

### Symptoms

One or more of the following symptoms:

Pain or burning sensation in abdomen or esophagus

Sour taste in mouth

Bloating

#### Possible Offending Medications

Anti-TB:	ARVs:
PAS	Most ARVs
Eto/Pto	
Cfz	
FQs (Lfx, Mfx)	
Inh	
Emb	
Pza	

# **Nursing Assessment**

#### Observe for signs of:

- Hepatitis (fatigue, abdominal pain, yellowing of eyes and skin)
- GI bleeding (blood in vomit or stool)

#### Ask the patient:

- What medicines are you taking?
- When do the symptoms occur?
- How long does it last?
- What makes it better or worse?
- How is your appetite?
- What have you had to eat/drink today?

**Check** for symptoms of gastritis (epigastric burning, sour taste in mouth, abdominal distention or bloating)

**Seek urgent medical evaluation** when signs of hepatitis or GI bleeding (presence of blood in vomit or stool) are observed.

#### Counsel the patient:

- Gastritis is a common side effect of DR-TB treatment and can be treated
- Try eating small, frequent meals. Avoid food and drink that may make symptoms worse (e.g., alcohol, caffeine, spicy, acidic, high fat)
- Try relaxation and/or distraction techniques

#### When gastritis is troublesome, discuss with the doctor:

- Whether use of adjuvant medication (H2-blocker or proton-pump inhibitor)
   may help
- Minimize or discontinue use of NSAIDs
- Starting an antacid; NOTE: antacids must be taken 2 hours before or after TB medications

### Comments

Symptoms are often worse in the morning or prior to eating. Patients who take nonsteroidal anti-inflammatory drugs (NSAIDs) or drink a lot of alcohol are at increased risk.

Abdominal pain is a common side effect of ARVs.

Abdominal pain can also occur with pancreatitis, lactic acidosis, infection with H. pylori and peptic ulcer.

Cfz has been associated with severe abdominal distress. In such cases, Cfz should be stopped. If patient is taking the short DR-TB regimen which includes Cfz and must stop due to this adverse effect, the patient no longer qualifies to complete the shorter regimen and must switch to an alternative DR-TB regimen.

# Gastrointestinal / Diarrhea

### Symptoms

# Frequent and/or loose stool

May be accompanied by:

Abdominal cramping

### Possible Offending Medications

Anti-TB:	ARVs:
PAS	All Pls
Eto/Pto	ddl
FQs (Lfx, Mfx)	(buffered formulation)
Lzd	ionnulation)
Amx/Clv	

### **Nursing Assessment**

#### Observe for signs of:

• Dehydration (dry/tenting of skin, sunken eyes, decreased urination, confusion, fatigue and extreme weakness)

#### Ask the patient:

- When did this start?
- How many times a day are you passing stool?
- What makes it better or worse?
- What does the stool look like?
- Is there blood or mucous in the stool?
   If yes, refer immediately for medical evaluation

#### Check:

• Vital signs — if febrile, refer for medical evaluation

Seek urgent medical evaluation when signs of dehydration are observed.

#### Counsel the patient:

- Loose stools are common early in DR-TB treatment but usually resolve after a few weeks
- Drink plenty of fluids throughout the day
- Avoid high fiber or fatty/fried foods
- Probiotic products (with Lactobacillus) or foods such as yogurt (not given within 2 hours of the FQ) may improve symptoms by replacing normal flora/gut bacteria

# When diarrhea is considered troublesome to the patient, discuss with the doctor:

- Use of adjuvant medication (loperamide)
- Slow ramping up of the suspect medication (PAS)
- Dose reduction of suspect medication if it would not compromise the regimen

# Comments

Diarrhea related to PAS usually improves after a few weeks on DR-TB treatment.

Diarrhea related to Lzd use may resolve with a dose reduction.

The presence of fever or blood in the stool suggests diarrhea may be due to a cause other than the anti-TB medications or ARVs.

Diarrhea may also occur with:

- Inflammatory bowel disease
- Waterborne bacterial and parasitic infections
- Clostridium difficile
   (pseudomembranous colitis)
- Lactose intolerance

# Notes



# **Hepatoxicity**

### Symptoms

#### Nausea, vomiting + PLUS

# Abdominal pain, fatigue, and loss of appetite.

Later stage symptoms may include:

Fever

Rash

#### Jaundice (yellowing of the eyes

and skin)

# Possible Offending Medications

Anti-TB:	ARVs:
Inh	NVP
Pza	EFV
Rif	Pls
Rfb	( <b>TPV/r</b> > others)
Eto/Pto	most NRTIs
Bdq	(d4T, ddl, AZT)
PAS	
Rarely, Emb and Mfx	

# **Nursing Assessment**

# Same observations and questions for assessing nausea and vomiting PLUS:

- **Observe for signs of** jaundice (yellowing of the skin and whites of the eyes)
- Use pain assessment approach when patient reports pain (see Appendix A)

#### Ask the patient:

• Do you drink alcohol? If yes, how much, how often and when was your last drink?

#### Check:

- Latest liver function test (LFT), total bilirubin, serum albumin and electrolytes
- Viral hepatitis panel results
- Urine and stool color
- Patient's nutritional status (weight and BMI) and nutritional intake

**Seek urgent medical evaluation** when these symptoms are present together and/or if liver enzymes are greater than or equal to 5 times the upper limit of normal.

- Stop all anti-TB medications and other hepatotoxic medications
- Evaluate and treat other potential causes

#### **Counsel the patient:**

- Comfort measures to minimize pain
- Limited activity to conserve energy
- · Frequent small meals to maintain optimal energy metabolism
- Avoid alcohol

#### Discuss with the doctor:

- Whether oral or IV rehydration needed if patient shows signs of dehydration
- Nutrition consult if available
- Whether blood tests should be done/repeated (LFT, total bilirubin, albumin, viral serology)
- Plans for re-introduction of TB medications and whether to discontinue likely offending medications

#### Comments

Abdominal pain may be an early symptom of severe side effects, such as pancreatitis, hepatitis or lactic acidosis.

HIV coinfection may increase risk of hepatitis.

Other medications may also contribute (e.g., TMP/SMX, ibuprofen, acetaminophen).

Viral causes of hepatitis (hepatitis A, B, C, and cytomegalovirus) should be evaluated.

EFV, NVP and TPV/r **are not recommended** in patients with HIV and hepatic insufficiency.

# Notes

OSKO Oto

# **Musculoskeletal**

### **Symptoms**

Muscle pain or joint pain

### **Possible Offending Medications**

# **Nursing Assessment**

Observe for signs of acute swelling, erythema and warmth at the site of muscle or joint pain.

#### Ask the patient:

- · What medicines are you taking for the muscle or joint pain?
- · Any past medical history of joint or muscle pain?
- Use pain assessment questions in Appendix A

#### Check:

 TSH, serum electrolytes and uric acid blood tests

Anti-TB:	ARVs:
Pza	Indinavir
FQs (Lfx, Mfx)	other Pls
Eto/Pto	
Bdq	
Rfb	

#### Seek further medical evaluation if:

- Acute swelling, erythema, and warmth are present to evaluate for infection or inflammatory disease
- TSH, electrolytes or uric acid blood tests are abnormal

#### Counsel the patient:

- Some pain/tenderness of muscles and joints is common during first weeks of treatment but will decrease over time
- Avoid vigorous physical activity if there is Achilles' tendon tenderness
- · Physical activity as tolerated may help decrease the pain
- Low-purine diet may help if pain is due to gout (e.g. avoid meats high in purine such as liver and kidney; limit intake of red meat, poultry and fish)
- Importance of keeping well-hydrated

# When a patient experiences or is troubled by muscle or joint pain, discuss with the doctor:

• Use of ancillary analgesic /NSAIDs

#### Comments

Protease inhibitors can cause joint pain and rarely, more severe rheumatologic pathology.

Tendon rupture associated with FQ use is rare; older patients and those with diabetes may have greater risk.

Electrolyte disturbances associated with the aminoglycosides and Cm may also cause muscle pain and cramping.

Hypothyroidism may also contribute.

Pza may need to be stopped in order to relieve acute gout related to this medication.

# Notes

Fatioue

# Fatigue

# Symptoms

General feeling of tiredness

Lack of energy

#### Possible Offending Medications

Anti-TB:

Any drug

# **Nursing Assessment**

**Observe for signs of** fatigue such as decreased ability to perform usual activities and functions of daily living.

#### Ask the patient:

- When did you begin to notice a change in your energy?
- What is the pattern and duration of your fatigue during the day?
- What makes it better or worse?
- What have you had to eat and drink today?
- What is your sleep pattern?
- Do you feel you are getting enough sleep?

#### Check:

• Underlying causes of fatigue including anemia, sleep disturbance, nutritional or electrolyte imbalances, hypothyroidism and lactic acidosis

**Seek further medical evaluation if** there is evidence of specific contributing factors including pain, emotional distress, anemia, electrolyte imbalance or hypothyroidism.

#### Counsel the patient:

- Self-monitor fatigue levels and use strategies for energy conservation
- Consider exercising as tolerated
- Maintain good nutritional diet
- Importance of adequate sleep

#### **Discuss with doctor:**

- Treatment for underlying causes
- Whether medications can be given later in the day or evening to minimize impact of fatigue

#### Comments

Fatigue can be a distressing and disruptive symptom that may be under-reported and under-treated.

Fatigue is rarely an isolated symptom and most commonly occurs with other symptoms such as pain, emotional distress, nausea, and sleep disturbance.

Fatigue may be related to TB disease itself, medication side effects or other co-morbidities.

# Notes

Optic Neuritis Ototoxicity and Vestibular Toxicity Peripheral Neuropathy Depression Psychosis Headache Seizure

# Neurological/Optic Neuritis

### Symptoms

Vision changes (color and acuity)

Pain around the eye or with eye movement

### Possible Offending Medications

Anti-TB:	ARVs:
Emb	ddl
Lzd	
Eto/Pto	
Rfb	
Cfz and Inh (rare)	

# **Nursing Assessment**

Observe for signs of acute vision changes.

#### Ask the patient:

• Any changes or problems with your eye sight?

If so, describe the changes you've noticed.

• Are you having any eye pain?

#### Check:

- Visual acuity and color vision
- Serum glucose and HgbA1c
- Creatinine clearance

Seek medical evaluation for acute vision changes or eye pain.

#### Counsel the patient (and family):

- To watch for and report any vision changes or eye pain
- Importance of ensuring safe environment for patient with visual impairment
- Avoid vigorous exercise until condition is evaluated
- Importance of keeping blood glucose in a healthy range if patient also has diabetes

#### Discuss with the doctor:

- Whether referral for ophthalmologist evaluation may be indicated
- Whether suspected offending medication should be discontinued and replaced
- Frequency of Emb dosing from daily to thrice weekly when creatinine clearance is < 30 mL/min.

#### Comments

Retinopathy may occur with the use of Cfz requiring discontinuation of Cfz.

Optic neuropathy may occur in patients taking Lzd, sometimes presenting after month 4 or more of treatment. This condition is usually reversible upon stopping the medication. Some have used lower dose of 300 mg daily or 600 mg every other day without recurrence when other medication options were limited.

In patients with diabetes, work towards improving glucose control.

Note:

Baseline + monthly monitoring of visual acuity and color vision is indicated when patient is taking daily Emb or Lzd.

# Neurological/Vestibular/Ototoxicity

# Symptoms

Some combination of the following symptoms:

**Hearing loss** 

**Tinnitus** (ringing in the ears)

Dizziness

Loss of balance

Abnormal gait

#### Possible Offending Medications

Anti-TB:	ARVs:
Am	TDF (Rare)
Km	
S	
Cm	

# **Nursing Assessment**

#### Observe for signs of:

- Loss of balance or abnormal gait (e.g., weaving or staggering)
- Hearing loss

#### Ask the patient:

- How is your hearing?
- Any ringing or fullness in your ears? **If yes,** one side or both sides?
- Are you feeling dizzy, weak or unsteady?

#### Check at baseline and monthly:

- Hearing with audiogram (if available)
- Balance (standing and walking)

**Seek medical evaluation** when signs of hearing loss or change in balance are observed.

#### **Counsel the patient:**

- Importance of hearing tests to assess for early signs of hearing loss (usually high frequency loss occurs first)
- Report any changes in hearing or balance
- · Avoid sudden position changes or activities that result in worsening symptoms

# When a patient experiences or is troubled by worsening hearing loss, poor balance, tinnitus or dizziness, discuss with the doctor:

- Frequency of injectable (able to decrease to twice or thrice weekly?)
- Whether to discontinue the injectable

#### Comments

High frequency hearing loss usually occurs first and requires sensitive audiogram equipment to detect. Loss of hearing at conversational speech frequencies occurs as hearing loss progresses. Hearing loss may continue even after injectable is stopped.

Other causes of mild dizziness may include Cs, Trd, FQs, Eto/ Pto, Inh or Lzd. Stopping all anti-TB medications for several days can help to distinguish the cause.

Concomitant use of furosemide may worsen ototoxic effects (particularly with renal insufficiency).

#### Note:

Hearing loss and vestibular dysfunction are generally not reversible on stopping therapy. Check and document hearing and vestibular function at baseline and monthly when Am, Km, Cm or S given.

# Neurological/Peripheral Neuropathy

### Symptoms

#### Tingling

Prickling

Burning or numbness sensation in toes, balls of feet, fingers or hands

As symptoms progress:

Weakness and gait instability may result

### Possible Offending Medications

Anti-TB:	ARVs:
Lzd	d4T
Inh	ddl
Cs/Trd	
S	
Am	
Km	
Cm	
FQs (Lfx, Mfx)	
Rarely: Eto/Pto	
Emb	

# **Nursing Assessment**

**Observe for signs of** neuropathy (change in sensation in lower extremities).

#### Ask the patient:

- When did you first notice these symptoms?
- Did you have these symptoms before starting DR-TB treatment or did it start after?
- Do you smoke or drink alcohol?
- Have you been tested for or do you have diabetes? HIV? Hypothyroidism?
- [If patient is female] When was your last menstrual period?

#### Check:

- HgbA1c
- TSH
- Pregnancy test if female of child-bearing age
- Physical exam: assess sensation in the feet and hands and reflexes (see Appendix C)

**Seek further medical evaluation** when a patient reports these symptoms or when findings from peripheral neuropathy screening (see Appendix C) indicated the presence or worsening of symptoms associated with peripheral neuropathy.

### **Counsel the patient:**

- Importance of good nutrition
- Strategies for blood sugar control if diabetic
- Avoiding alcohol (detox/rehab if indicated) and smoking which can make neuropathy worse
- Importance of reporting any numbness, tingling or pain in hands or feet

#### When a patient shows signs of peripheral neuropathy, discuss with the doctor:

- Vitamin or nutritional supplement needed?
- Whether likely offending medication should be discontinued or dose decreased
- Whether thyroid replacement is needed
- Other medical interventions that may help (e.g., gabapentine or a tri-cyclic antidepressant)

## Comments

Neuropathy is more likely to occur in patients with HIV, diabetes, alcoholism, hypothyroidism, poor nutrition and/or pregnancy.

Use of d4T or ddl in combination with Cs, Trd or Lzd increases risk of peripheral neuropathy.

Patients taking Inh, Lzd, Cs or Trd should receive supplemental pyridoxine (vitamin B6).

Pyridoxine-related neuropathy has been reported when dose > 100 mg taken daily.

Appendix C is an assessment instrument nurses can use to identify and monitor peripheral neuropathy at baseline and throughout DR-TB treatment. When peripheral neuropathy is identified, findings should be reported to the treating physician and the patient further evaluated.

# Neurological / Depression

# Symptoms

Some combination of the following symptoms:

Mood changes

Agitation

Irritability

Difficulty coping with challenges

Difficulty concentrating

Feelings of hopelessness

Sleep disturbances

(e.g., insomnia)

Suicidal thoughts

## Possible Offending Medications

Anti-TB:	ARVs:
Cs/Trd	EFV
FQs (Lfx, Mfx) Inh Eto/Pto	RPV all INSTIs

# **Nursing Assessment**

Observe for and refer immediately if the patient shows signs of acute depression or reports thinking of hurting him/herself.

### Ask the patient (and family):

- When did you first notice these symptoms?
- What are you currently doing to manage your symptoms or situation?
- Do you drink alcohol, or are you taking other medications, herbs, or traditional medicine?
- Have you had thoughts of hurting yourself or that you would be better off dead?
- Are you experiencing any other psychosocial stressors?

### Check for signs of depression:

- Where available, use a depression screening tool (baseline and monthly if patient is taking Cs or Trd) (see Appendix B for sample tool)
- If patient states wanting to end his/her life, ask directly if he/she has a plan or a history of suicide attempt
- Assess seriousness of plan and need for immediate supervision
  - Note—asking a patient about suicidal intent is unlikely to trigger an attempt. Generally the patient is relieved to talk about it.

- TSH
- Cs serum drug concentration where available

Seek urgent medical evaluation when signs of acute depression or suicidal ideation are present. Ensure safety of the situation: patient may not be left alone if intent on suicide.

### Counsel the patient (and family):

- Warn of possible side effect on mood, to watch for and report to the nurse or doctor any changes in mood, behavior or signs the patient may be thinking of suicide.
- Avoid drinking alcohol while on MDR-TB treatment (detox/rehab if indicated)
- Importance of family/community support
- · Relaxation techniques may help
- · Reassure that depression is not permanent

#### When a patient shows signs of depression, discuss with the doctor:

- · How to address other psychosocial stressors or substance abuse if present
- Whether antidepressant therapy is needed
- Whether thyroid replacement is needed
- Whether dose of Cs, Trd or Eto can be decreased or discontinued
- Psychiatric evaluation and/or counseling

## Comments

Patients taking Cs, Trd or EFV may experience severe depression and should therefore be monitored for depression at baseline and monthly.

Situational depression may occur following challenges encountered accompanying DR-TB and treatment.

FQs may cause insomnia in some patients.

Some patients taking Cfz with resulting skin color changes may experience reactive depression.

Patients with untreated hypothyroidism may experience depression.

In patients taking Lzd, use of tricyclic antidepressants and selective serotonin reuptake inhibitors should be avoided due to risk of serotonin syndrome.

PHQ-9 depression screening tool (Appendix B) is translated in multiple languages and is available at: http://www.multiculturalmentalhealth.ca/clinical-

http://www.multiculturalmentalhealth.ca/clinicaltools/assessment/

#### warning signs:

Patient talks about being a burden to others, about feeling hopeless or having no reason to live

# Neurological/Psychosis

## Symptoms

Some combination of the following symptoms:

Nightmares

Insomnia

Agitation

Delusions

Hallucinations

Severe mood swings

Psychotic behavior or thoughts

## Possible Offending Medications

ARVs:
EFV

# **Nursing Assessment**

Observe for signs of psychosis.

### Ask the patient (and family):

- How well are you sleeping? Any insomnia?
- Have you noticed any changes in behavior? If so, describe.
- Do you drink alcohol? If yes, describe typical use
- What other prescription or non-prescription medications are you taking and how often?
- Do you hear any voices or see things other people cannot see?

### If yes:

- What are you seeing?
- What are the voices saying?

- Evidence of impulsive behavior?
- Any behaviors that suggests that the patient is hallucinating?
- Serum creatinine and TSH
- Cs serum drug concentration where available

#### Seek urgent medical evaluation when a patient shows signs of psychosis.

- Hold suspected drug until psychotic symptoms are brought under control (most likely Cs or Trd if patient taking this medication)
- If hallucinations or delusions present, ensure safety; do not challenge delusion but reassure and orient patient to reality

#### Counsel the patient (and family):

- To watch for and report any changes in mood or behavior
- Grounding techniques such as counting steps while walking, identifying objects or colors in the room may help
- Reassure that psychotic perceptions are reversible should they occur as a result of TB treatment

#### Discuss with the doctor:

- Psychiatric evaluation and hospitalization if not already hospitalized
- Anti-psychotic therapy
- · Whether thyroid replacement is needed
- Whether pyridoxine (B6) dose is adequate

## Comments

EFV has a high rate of CNS side effects; usually occurring in first 2-3 weeks of use then resolves. If persistent, consider substitution of the agent.

Patients with decreased renal function may have elevated serum drug concentrations of Cs.

There are limited data on the use of EFV with Cs; concurrent use is the accepted practice as long as there is frequent monitoring for CNS toxicity.

TMP/SMX has also been reported to be associated with psychosis.

Sometimes patients experience insomnia without other signs of psychosis. In such cases, changing timing of the likely offending medication (FQ's) to the morning may help.

# Neurological/Headache

## Symptoms

## Headache

## Possible Offending Medications

Anti-TB:	ARVs:
Cs/Trd	AZT
Bdq	EFV
Inh	

# **Nursing Assessment**

**Observe for signs of** severe or persistent headache.

### Ask the patient:

- When did the headaches start?
- When do you usually notice the headache?
- What activity are you doing prior to the onset of the headaches?
- How long do the headaches last on average?
- What makes it better or worse?

- Vital signs (temperature, pulse, respirations and blood pressure)
- Further pain assessment. Use pain assessment tool found in Appendix A

**Seek further medical evaluation if** the patient reports severe or persistent headache.

### **Counsel the patient:**

- Mild headaches are common in the first few months of treatment but should decrease over time
- Importance of keeping well hydrated
- Use of relaxation techniques
- · Avoid activities that make headache worse
- Encourage use of distraction techniques

# When headache is considered troublesome to the patient, discuss with the doctor:

- Use of analgesic as needed
- Addition of pyridoxine if patient taking Cs or Trd
- Whether medication for high blood pressure is needed

## Comments

To minimize headaches at the start of treatment, Cs is often started at lower dose and gradually increased to target daily dose over 1-2 weeks and B6 provided (50mg B6 for every 250mg Cs prescribed).

Headaches secondary to AZT, EFV, Cs and Bdq are usually self-limited.

### Note:

When persistent or severe, rule out more serious causes of headache, such as bacterial meningitis, cryptococcal meningitis, CNS toxoplasmosis, CNS TB, etc.

# Neurological/Seizure

## Symptoms

Tonic-clonic movements

Convulsions

Altered mental status

# Possible Offending Medications

Anti-TB: Cs/Trd Inh FQs

## **Nursing Assessment**

Observe for signs of seizure.

### Ask the patient (family):

- When did the seizure(s) start?
- What were the specific symptoms and if any preceding aura?
- How long did the seizure last?
- Did you lose consciousness?

- Serum electrolytes including potassium, sodium, bicarbonate, calcium, magnesium and chloride
- Creatinine

### Seek urgent medical evaluation when a patient shows signs of a seizure.

- Hold Cs/Trd, Inh, and FQs pending resolution of seizures
- Evaluate possible cause of seizure

### Counsel the patient (and family):

• To watch for and report any signs of seizure

### Discuss with the doctor:

- Whether to increase B6 dose to maximum dose of 200 mg daily
- Whether replacement of serum electrolytes is needed
- If poor renal function, there could be a high blood level of Cs and adjusting the Cs or Trd dose may result in controlling the seizure.

## Comments

Patients with prior seizure history may be at increased risk for seizure development during DR-TB treatment. If possible, avoid Cs/Trd use in these patients.

Possible cause of seizure may include:

- TB medications (particularly Inh overdose which can be life threatening)
- infection
- hypoglycemia
- electrolyte abnormalities
- hypoxia
- · alcohol withdrawal
- other drugs
- uremia
- decreased renal function
- hepatic failure

Anticonvulsants are generally continued until DR-TB treatment is completed or until the suspected drug is discontinued.

# Notes

# Anemia Thrombocytopenia

# Hematological / Anemia

## Symptoms

## Fatigue

Shortness of breath

Developing or worsening pallor

## Possible Offending Medications

Anti-TB:	ARVs:
Lzd	AZT
Rif	
Rfb	
Inh	

## **Nursing Assessment**

**Observe for** fatigue, shortness of breath with exertion, hemoptysis, changes in pallor including pale conjunctiva.

### Ask the patient:

- Have you noticed any bleeding? (blood in stool or urine, abdominal pain or swelling, heavy menstruation)
- When did you begin to experience symptoms?
- Have you ever received a blood transfusion?
- What type of food do you have available to eat?

- Signs of external or internal bleeding (blood in stool, abdominal pain and swelling)
- Hgb/Hct
- Mean corpuscular volume

**Seek urgent medical evaluation if** Hgb is less than 8 gm/dL or if severe bleeding occurring

### **Counsel the patient:**

- Adequate nutritional intake and include iron rich foods if patient has iron deficient anemia
- Report any bleeding (black stools, blood in urine, heavy menstrual period)

### Discuss with the doctor:

- Assessment for specific type of anemia and cause
- Whether stopping the Lzd or lowering dose from 600 mg to 300 mg may be indicated
- Whether erythropoietin or blood transfusion needed if anemia is severe
- Use of supplements depending on type of anemia
- Whether stool analysis for ova and parasites should be done

## Comments

Persons with DR-TB often have multiple comorbidities and reasons to develop anemia including chronic disease, iron deficiency and opportunistic infections. Anemia treatment approach depends on specific type of blood cell disorder.

The use of AZT and Lzd should be avoided in persons with Hgb less than 8 gm/dL.

Note:

Do not give iron supplements within 2 hours of FQs.

# Hematological / Thrombocytopenia

## Symptoms

Easy bruising

Nose bleeds

## Possible Offending Medications

Anti-TB:	
Rif	
Rfb	
Lzd	
Eto/Pto (rare)	

# **Nursing Assessment**

**Observe for** bruises, nose bleeds, bleeding gums, petechiae.

### Ask the patient:

- Have you noticed any bleeding? (blood in stool or urine, abdominal pain or swelling, or heavy menstruation)
- When did you begin to experience these symptoms?

### Check:

Platelet count

**Seek urgent medical evaluation if** platelet count is less than 25,000 mm3 or if severe bleeding occurring.

### Counsel the patient:

 Report any new bruises or bleeding (black stools, blood in urine, heavy menstrual period)

#### Discuss with the doctor:

- · Assessment for causes of thrombocytopenia
- Whether Lzd should be stopped
- Whether a platelet transfusion is needed

## Comments

Persons with DR-TB often have multiple comorbidities, including HIV and opportunistic infections that could cause low platelets.

# Notes

Acute Renal Failure Electrolyte Disturbances

# Renal Toxicity / Acute Renal Failure

## Symptoms

May be asymptomatic early on

Later stage symptoms may include:

Decreased production of urine

Lower limb edema

Mental status changes

Shortness of breath

## Possible Offending Medications

Anti-TB:	ARVs:
Am	TDF (Rare)
Km	
Cm	
S	

# **Nursing Assessment**

**Observe for signs and symptoms** such as changes in the pattern of urination, edema, impaired mental status, and shortness of breath.

### Ask the patient:

- Have you had any shortness of breath during daily activities?
- Have you developed any swelling of your feet or ankles?
- Any changes in urination (frequency or amount)?

- Serum creatinine, electrolytes and BUN <u>at least monthly</u> while receiving Am, Km, or Cm and more frequently when indicated
- Feet, ankles and calves for signs of pitting edema
- Fluid balance (intake and output) when indicated
- Vital signs

55

## **Nursing Interventions**

### Seek urgent medical evaluation if:

- Serum creatinine, electrolytes or BUN are outside the normal range
- Serum creatinine result doubles from baseline result even if still within normal limits; track with monitoring tool

### Counsel the patient:

- Importance of blood tests to monitor how well the patient's kidneys are clearing the medication
- Signs of fluid retention and steps to minimize

# When a patient has abnormal renal function test results, discuss with the doctor:

• Whether medications require **dose adjustment\*** or discontinuation

## Comments

Patients with pre-existing <u>kidney disease</u>, <u>diabetes or HIV</u> are at **high risk of renal toxicity** and should be closely monitored (serum creatinine, electrolytes and BUN recommended).

## Note:

\*A patient with renal insufficiency requires dose adjustment of ARVs and some anti-TB medications (Am, Km, Cm, S, Lfx, Pza, Emb, Cs/Trd, PAS, Amx/Clv, Imp/Cln, and Mpm) to avoid toxicity.

# Renal Toxicity/Electrolyte Disturbances

## Symptoms

# May be asymptomatic

Some may complain of 1 or more of the following:

Fatigue

Weakness

Muscle aches/ spasms

Behavior or mood changes

Nausea

Vomiting

Confusion

## Possible Offending Medications

Anti-TB:	ARVs:
Cm	TDF (Rare)
Am	
Km	
S	

# **Nursing Assessment**

**Observe for signs of** confusion, fatigue and extreme weakness.

### Ask the patient:

- How have you been feeling?
- Have you been vomiting or having episodes of diarrhea?
   If yes, how frequently?
- Are you having any aches or pains?
  - If yes, have patient describe further.

- Serum electrolytes (potassium, calcium, magnesium), albumin and creatinine clearance
- Vital signs

**Seek urgent medical evaluation** when patient shows signs of confusion and extreme weakness, if newly identified arrhythmia, or when severe hypokalemia (< 2.0 mEq/L).

### Counsel the patient:

- Nutrition support strategies (e.g., good sources of potassium, magnesium and calcium such as ripe banana, green vegetables, sweet potato/yam and milk products)
- Drink plenty of fluids throughout the day
- · Importance of monthly blood tests

# When patient shows signs of dehydration or abnormal serum electrolytes, discuss with the doctor:

- Whether oral\* or intravenous rehydration is needed
- Whether electrolyte replacement (oral\* or IV) is indicated
- Whether to obtain ECG and discontinue use of medications that prolong the QTc interval (see cardiac side effect page for link to websites that list medications associated with QTc prolongation)

## Comments

Diarrhea and/or vomiting can contribute to electrolyte disturbances.

Renal toxicity and electrolyte disturbances are more common and severe in HIV-infected patients, often requiring hospitalization to closely monitor and correct.

Hypomagnesemia may be the underlying cause of hypocalcemia or hypokalemia and should be corrected if present.

A lengthened QTc interval is a marker for the potential of ventricular tachyarrhythmias like *torsades de pointes* and a risk factor for sudden death.

### Note:

\*Oral magnesium and/or calcium supplements should not be administered within 2 hours before or after the FQ as it can interfere with FQ absorption.

**NOTE:** Severe electrolyte disturbances can lead to uncontrollable muscle spasms, paralysis and life-threatening cardiac arrhythmias.

# Notes

Hypothyroidism Dysglycemia 

# Endocrine / Hypothyroidism

## Symptoms

Some combination of the following symptoms:

Fatigue

Sleepiness

Weight gain

Dry skin

Constipation

**Muscle aches** 

Hair loss or dryness

Impaired memory

Slow heart rate

**Decreased libido** 

Depression

Feeling cold even in warm environments

## Possible Offending Medications

Anti-TB:	ARVs:
Eto/Pto	d4T
PAS	

# **Nursing Assessment**

### Observe for signs of goiter.

### Ask the patient:

- Does your fatigue prevent you from doing your normal daily activities?
- Any changes from normal bowel movement pattern?
- For female patients, any changes in menstruation?

If yes on any of the above, describe.

• When did you first notice these symptoms?

- Vital signs with attention to temperature, pulse and respirations
- TSH
- O<sub>2</sub> saturation

Seek further medical evaluation if the patient shows signs of hypothyroidism.

### Counsel the patient:

- Importance of keeping well hydrated and eating foods high in fiber to prevent and/or address constipation
- Use of extra clothing or blankets to keep warm; avoid external heat sources
- Use moisturizing lotion to relieve dry-skin
- Deep breathing and exercise as tolerated
- When thyroid medication is prescribed, it should be taken at the same time daily, without food and is usually stopped once DR-TB treatment is completed

### Discuss with the doctor:

• Whether thyroid replacement is needed (e.g., if TSH is 1.5-2 times the upper limit of normal)

## Comments

PAS and Eto/Pto, especially in combination, can commonly cause hypothyroidism which is reversible on stopping these medications. Obtain baseline TSH and monitor again every 3-6 months during treatment when patient is taking Eto, Pto, or PAS.

Some foods (e.g., soy, kale, broccoli, cauliflower and cabbage), medication (antacids), and supplements (Ca, iron) may reduce absorption of levothyroxine.

## Symptoms

Some combination of the following symptoms:

Fatigue Unusual thirst

Frequent urination

Confusion

Headache

Dizziness

Hunger

Irritability

## Possible Offending Medications

Anti-TB:	ARVs:
Gfx Mfx	Protease inhibitors
Lfx Eto/Pto Lzd	AZT d4T ddl

# **Nursing Assessment**

Observe for signs of confusion.

### Ask the patient:

- Have you had problems with your blood sugar in the past?
- Frequency of urination?
- What have you had to eat today?
- What are the usual foods you eat/fluids you drink?
- Are you taking any medication for your blood sugar? If so, what medicine?
- Are you taking any herbs or traditional medicine, or steroids? If so, what and how often?

- Serum glucose and HgbA1c
- Nutrition and medication assessment

**Seek urgent medical evaluation** when patient shows signs of confusion or loss of consciousness.

### **Counsel the patient:**

- Healthy nutrition and goal setting; refer for nutrition counseling if available
- Importance of adherence to treatment and coordination of care for both TB and diabetes in known diabetic patients
- Importance of good blood sugar control
- · How to manage low blood sugar events

### Discuss with the doctor:

- Whether adjustment to diabetes medication may be needed if patient is also a diabetic on treatment
- Whether gastric motility treatment may be beneficial (e.g., metoclopramide) when symptoms of gastroparesis (e.g., nausea and vomiting along with abdominal pain, feeling of fullness after eating only a few bites) accompany the dysglycemia.
- Management of hypoglycemia

## Comments

Some herbs have been shown to interact with anti-diabetic medications impacting blood sugar regulation.

Patients with diabetes tend to have slower GI motility increasing risk for nausea and vomiting with medications like Eto/Pto making glucose regulation more difficult.

Some patients without diabetes may experience hypoglycemia while on FQs.

# Notes

# **QTc Prolongation**

Caroliac

# Cardiac / QTc Prolongation

## Symptoms

Change in heart beat

Dizziness

Fainting

Palpitations

## Possible Offending Medications

Anti-TB:	ARVs:
Bdq	RPV
Dlm	EFV
Gfx	SQV/r
Mfx	
Lfx	
Cfz	

## **Nursing Assessment**

## **Observe for and refer for immediate medical attention** if patient shows signs/symptoms of cardiac toxicity including tachycardia, syncope and/or weakness and dizziness.

### Ask the patient:

- What other medicines are you taking?
- Any prior history of heart problems?

- Vital signs
- ECG
- Serum electrolytes (potassium, calcium, magnesium), serum creatinine, and LFTs

**Seek immediate medical evaluation** if patient shows symptoms of cardiac toxicity including tachycardia, syncope and/or weakness and dizziness.

### Counsel the patient:

- Report any symptoms of irregular heartbeat
- Nutrition support if electrolyte imbalance

#### Discuss with the doctor:

- Whether electrolyte replacement may be indicated if serum electrolyte abnormalities develop
- Whether adjustment to drug dosages may be indicated if renal or hepatic impairment develops

## Comments

Bdq can affect the heart's electrical activity leading to an abnormal and potentially fatal heart rhythm.

Serum electrolyte abnormalities may lead to QTc prolongation and sudden death.

Patients receiving Bdq or Dlm or a combination of other QTc prolonging medications (e.g., Mfx+Cfz) should have baseline ECG and ECG monitoring during treatment as per national guidelines.

For list of other drugs with QTc prolongation risk, see: www.qtdrugs.org or www.crediblemeds.org

### Note:

If patient is taking Bdq or Dlm, do not give ondanestron as an anti-emetic as it may prolong QTc.

# Notes

# Rash Anaphylaxis

# Hypersensitivity/Rash

## Symptoms

Skin rash

Itching

## Possible Offending Medications

Anti-TB:	ARVs:
Inh	ABC
Rif	NVP
Emb	EFV
Pza	d4T
Eto/Pto	and others
PAS	
FQs (Lfx, Mfx)	
any others	

## **Nursing Assessment**

# Observe for signs of serious rash/allergic

**reaction** (fever, urticaria, blistering of the skin, lips or eyes swelling)

### Ask the patient:

- Are you allergic to any medicines?
- Any other known allergies?
- What other medicines or remedies have you been taking or using?
- When did you first notice the reaction?

- Vital signs
- For signs of angioedema (e.g., swelling of face, hands, feet, or throat)
- If CBC and/or LFTs are abnormal

#### Hold medication and seek further medical evaluation if:

- Patient shows signs of serious allergic reaction (e.g., angioedema)
- · Hematologic or liver function abnormalities are present
- Patient is febrile

#### For minor skin reactions, counsel the patient:

• Moisturizing lotion may be helpful if skin reaction is due to dry skin and itching (common with Cfz)

Document the allergic reaction in the patient's Treatment Card or medical record.

#### Discuss with the doctor use of:

- Antihistamine
- Hydrocortisone cream for local rash
- Low dose prednisone (e.g., 10-20 mg daily for several weeks) if no response to other measures

## Comments

Any medication can cause hives (urticaria).

#### Consider other potential causes of rash:

- Other medication patient may be taking (e.g., cotrimoxazole) including herbal or traditional medicine
- · Scabies or other infectious agent
- Environmental agent

Some rashes may be accompanied by hepatitis so LFTs should be checked.

Never re-challenge with a medication that may have caused Stevens-Johnson syndrome (a rare but serious drug reaction resulting in severe blistering and peeling of the skin; swelling of the mucous membrane may also occur).

### Note:

Any medication determined to cause a serious reaction should not be used again and should be documented as a known drug allergy in the patient's medical record.

# Hypersensitivity/Anaphylaxis

## Symptoms

Rapid onset of rash

Swelling of airway

Hypotension

Gastrointestinal symptoms

# **Nursing Assessment**

**Observe for and refer for immediate medical attention** if patient shows signs/symptoms of anaphylaxis (rapid development of rash, swelling of airway, hypotension and gastrointestinal symptoms)

## Possible Offending Medications

Anti-TB:	ARVs:
Any drug	ABC
	NVP
	EFV
	d4T
	and others

# **Nursing Interventions**

**Initiate standard emergency protocol** including performing basic life support by maintaining the patient's airway, breathing and circulation then **refer for hospitalization and emergency care.** 

Once the allergic reaction has been controlled and/or patient transferred for emergency care, **document the reaction.** If a specific medication is identified as the culprit, document on the Treatment Card or patient's medical record as a known drug allergy.

#### Counsel the patient:

• Never to use the offending medication again and to avoid medications from the same drug class.

## Comments

Anaphylaxis is rare but one of the most severe manifestations of allergic reactions.

If a particular medication has been identified as the likely culprit, do not re-challenge with this medication and suspend its use permanently.

# Notes

<

# **Hypersalivation**

## Symptoms

Excessive saliva production

## Possible Offending Medications

Anti-TB:

Eto/Pto

# **Nursing Assessment**

#### Ask the patient:

- When did you begin to experience this symptom?
- What have you tried to help relieve this symptom?
- How bothersome is this symptom for you?

#### Check:

• Pregnancy test for female patient

## **Nursing Interventions**

#### Counsel the patient:

- Many conditions can cause this symptom
- Brushing teeth and use of mouthwash may have a drying effect which may decrease the symptom
- · Some have found relief from sucking on hard candy/sweets

# When excessive saliva is considered troublesome to the patient, discuss with the doctor:

• Whether referral for further evaluation may be indicated

## Comments

Other conditions known to cause excessive salivation include:

- Pregnancy
- Gastroesophageal reflux
- Pancreatitis
- Liver disease
- Serotonin syndrome
- Oral ulcers and/or infections
- Some neurological disorders
- Toxins (mercury, copper, organophosphates and arsenic)
- Other infections that impair clearance of saliva (e.g., tonsillitis)

# References

Apóstolo JLA, Kolcaba K. The effects of guided imagery on comfort, depression, anxiety, and stress of psychiatric inpatients with depressive disorders. *Arch Psych Nurs*. 2009; 23(6):403-411.

Charalambous A, Giannakopoulou M, Bozas E, Paikousis L. A randomized controlled trial for the effectiveness of progressive muscle relaxation and guided imagery as anxiety reducing interventions in breast and prostate cancer patients undergoing chemotherapy. *Evidence-based Compl Altern Med.* 2015; 270876:1-10.

Coolbrandt A, Wildiers H, Aertgeerts B, Van der Elst E, Laenen A, Dierckx de Casterlé B, van Achterberg T, Milisen K. Characteristics and effectiveness of complex nursing interventions aimed at reducing symptom burden in adult patients treated with chemotherapy: as systematic review of randomized controlled trials. *Int J Nurs Stud.* 2014; 51:495-510.

Cullen L. Interventions related to fluid and electrolyte balance. *Nurs Clin North Am.* 1992;27(2):569-597.

Curry International Tuberculosis Center and California Department of Public Health. *Drug-Resistant Tuberculosis: A Survival Guide for Clinicians, Third Edition.* 2016.

Griffiths P, Richardson A, Blackwell R. Outcomes sensitive to nursing service quality in ambulatory cancer chemotherapy: systematic scoping review. *Eur J Oncol Nurs*. 2012; 16:238-246.

Gobel BH. Chemical hepatitis. Clin J Oncol Nurs. 2003; 7(1):1-3.

Department of Health and Human Services. *Panel on Antiretroviral Guidelines for Adults and Adolescents. Guidelines for the Use of Antiretroviral Agents in Adults and Adolescents Living with HIV.* 2018. Available from: https://aidsinfo.nih.gov/contentfiles/lvguidelines/adultandadolescentgl.pdf. Accessed 20 May 2018.

DR-TB STAT. Treatment of Drug-Resistant TB with New and Re-Purposed Medications: A Field Guide, 3rd Edition. Cleveland, USA: 2017. Available from: http://drtb-stat.org/wp-content/uploads/2017/10/DRTB-Field-Guide-Web.pdf. Accessed 20 May 2018.

Jahn P, Renz P, Stukenkemper J, Book K, Kuss O, Jordan K, Horn I, Thoke-Colberg A, Schmoll HJ, Landenberger M. Reduction of chemotherapy-induced anorexia, nausea, and emesis through a structured nursing intervention: a cluster-randomized multicenter trial. *Support Care Cancer.* 2009; 17:1543-1552.

Kamen C, Tejani MA, Chandwani K, Janelsins M, Peoples AR, Roscoe JA, Morrow GR. Anticipatory nausea and vomiting due to chemotherapy. *Eur J Pharmacol.* 2014; 722:172-179.

McKinley MG. Recognizing and responding to acute liver failure. *Nursing*. 2009; 39(3):38-44.

National Comprehensive Cancer Network. NCCN clinical practice guidelines in oncology: Antiemesis. Ver.2/2015; 1-50.

NRSNG.COM. Anemia nursing care plan. Accessed December 15, 2017 at: https://www.nrsng.com/carplan/anemia/ modified June 28, 2017.

Parrish CR. Nutritional approaches to chronic nausea and vomiting. *Practical Gastroenterol.* 2017; 41(7):42-50.

Partners in Health. *The PIH Guide to the Medical Management of Multidrug-Resistant Tuberculosis, 2nd Edition*. Boston, USA. USAID TB CARE II: 2013.

Roe H and Lennan E. Role of nurses in the assessment and management of chemotherapy-related side effects in cancer patients. *Nursing: Research and Reviews*. 2014; 4:103–115.

Theroux N, Phipps M, Zimmerman L, Relf MV. Neurological complications associated with HIV and AIDS: clinical implications for nursing. *J Neurosci Nurs.* 2013; 45(1):5-13.

World Health Organization. *Companion handbook to the WHO guidelines for the programmatic management of drug-resistant tuberculosis*. Geneva: 2014. Available from: https://tinyurl.com/y8svopz5 Accessed 25 August 2018.

World Health Organization. Global tuberculosis report 2017. Geneva: 2017. Available from: https://tinyurl.com/ybh7z2os Accessed 28 August 2018.

Zinna EM, Yarasheski KE. Exercise treatment to counteract protein wasting of chronic diseases. *Curr Opin Clin Nutr Metab Care*. 2003; 6(1):87-93.

# Appendix A: Pain Assessment Method

As pain is subjective, self-report is considered the gold standard and the most accurate measure of pain. The PQRST pain assessment method will help nurses to accurately assess, describe and document a patient's pain, important for determining appropriate treatment options and for evaluating response to treatment.

# Identify the PQRST pain characteristics

### Precipitating and Palliation (relieving) factors

- Ask: What makes your pain worse?
  - What makes your pain better?
  - What previous treatment have you tried to relieve your pain?
  - Were they effective?

## Q Quality of pain

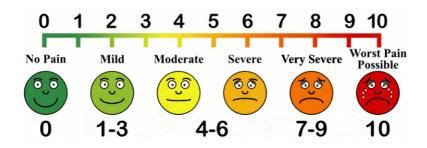
- Ask: What does your pain feel like?
  - What words would you use to describe your pain? (e.g., burning, stabbing, sharp or dull, gnawing, shooting, crushing, throbbing, nauseating, etc.)

## **R** Region (location) and Radiation of pain

- Ask: Where is the pain located?
  - Where did the pain start?
  - Does the pain move anywhere? If yes, describe.

## S Severity of pain

- **Ask:** On a scale of 0 to 10 with 0 being no pain and 10 being the worst pain you can imagine, how much does it hurt right now? (see Wong-Baker FACES next column for severity score rating)
  - How much does it hurt at it's worst?
  - How much does it hurt at it's best?
  - Does your pain prevent you from doing any normal activities?
  - Does the pain force you to sit down, lie down or slow down?





## **Temporal factors (timing)**

- Ask: When did your pain start? What were you doing when it started?
  - How often does it occur? (hourly, daily, weekly, monthly)
  - Has its intensity changed?
  - How long does it last or is it continuous?
  - Is the pain sudden or gradual?
  - Does the pain ever occur before, during or after meals?
  - Is the pain accompanied by any other signs or symptoms?

## Document the patient's responses

Careful and complete documentation demonstrates that the nurse is taking the proper steps to ensure that the patient receives high quality nursing care and management of pain. Document the following:

- Patient's ability to assess pain level and response using the 0-10 pain scale.
- Any changes from prior assessment and following any intervention applied (medical or nursing measures).
- Patient satisfaction with pain level following the intervention. If the patient's pain level is not acceptable, indicate what actions were taken.
- Communications with the treating clinician. Always report any change in the patient's condition.
- Patient education provided and patient's response to instruction provided. Don't write "patient understands" without a supportive evaluation such as patient can verbalize, demonstrate, describe, etc.

# Appendix B: PHQ-9 Depression Screening Tool

NAME: \_\_\_\_\_ DATE: \_\_\_\_\_

# Over the <u>last 2 weeks</u>, how often have you been bothered by any of the following problems?

(use "✔" to indicate your answer)	Not at all	Several days	More than half the days	Nearly every day
1. Little interest or pleasure in doing things	0	1	2	
2. Feeling down, depressed, or hopeless	0	1	2	
3. Trouble falling or staying asleep, or sleeping too much	0	1	2	3
4. Feeling tired or having little energy	0	1	2	3
5. Poor appetite or overeating	0	- 1	2	3
<ol> <li>Feeling bad about yourself — or that you are a failure or have let yourself or your family down</li> </ol>	0	1	2	
<ol> <li>Trouble concentrating on things, such as reading the newspaper or watching television</li> </ol>	0	1	2	3
<ol> <li>Moving or speaking so slowly that other people could have noticed. Or the opposite — being so fidgety or restless that you have been moving around a lot more than usual</li> </ol>	0	1	2	3
<ol> <li>Thoughts that you would be better off dead, or of hurting yourself in some way</li> </ol>	0	1	2	3

add columns:

+ +

#### Healthcare professional:

For interpretation of TOTAL, please refer to accompanying scoring card.

TOTAL:

10. If you checked off **any** problems, how **difficult** have these problems made it for you to do your work, take care of things at home, or get along with other people?

Э	Not difficult at all	Somewhat difficult	Very difficult	Extremely difficult

PHQ-9 is adapted from PRIME MD TODAY, developed by Drs Robert L. Spitzer, Janet B.W. Williams, Kurt Kroenke, and colleagues, with an educational grant from Pfizer Inc. For research information, contact Dr Spitzer at rls8@columbia.edu. Use of the PHQ-9 may only be made in accordance with the Terms of Use available at http://www.pfizer.com. Copyright ©1999 Pfizer Inc. All rights reserved. PRIME MD TODAY is a trademark of Pfizer Inc.

## Instructions for Use

for doctor or healthcare professional use only

# **PHQ-9 Quick Depression Assessment**

#### For initial diagnosis:

- 1. Patient completes PHQ-9 Quick Depression Assessment.
- 2. If there are at least 4 ✓s in the blue highlighted section (including Questions #1 and #2), consider a depressive disorder. Add score to determine severity.
- 3. Consider Major Depressive Disorder

If there are at least 5  $\checkmark$ s in the blue highlighted section (one of which corresponds to Question #1 or #2)

#### **Consider Other Depressive Disorder**

If there are 2 to 4  $\checkmark$ s in the blue highlighted section (one of which corresponds to Question #1 or #2)

**Note:** Since the questionnaire relies on patient self-report, all responses should be verified by the clinician and a definitive diagnosis made on clinical grounds, taking into account how well the patient understood the questionnaire, as well as other relevant information from the patient. Diagnoses of Major Depressive Disorder or Other Depressive Disorder also require impairment of social, occupational, or other important areas of functioning (Question #10) and ruling out normal bereavement, a history of a Manic Episode (Bipolar Disorder), and a physical disorder, medication, or other drug as the biological cause of the depressive symptoms.

# To monitor severity over time for newly diagnosed patients or patients in current treatment for depression:

- 1. Patients may complete questionnaires at baseline and at regular intervals (eg, every 2 weeks) at home and bring them in at their next appointment for scoring or they may complete the questionnaire during each scheduled appointment.
- 2. Add up ✓s by column. For every ✓:
  Several days = 1 More than half the days = 2 Nearly every day = 3
- 3. Add together column scores to get a TOTAL score.
- 4. Refer to the accompanying PHQ-9 Scoring Card to interpret the TOTAL score.
- 5. Results may be included in patients' files to assist you in setting up a treatment goal, determining degree of response, as well as guiding treatment intervention.

# Instructions for Use

continued from previous page

# **PHQ-9 Scoring Card for Severity Determination**

for healthcare professional use only

#### Scoring — add up all checked boxes on PHQ-9

For every ✓:

- 0 = Not at all
- 1 = Several days
- 2 = More than half the days
- 3 = Nearly every day

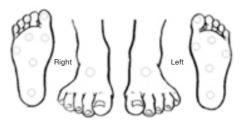
#### Interpretation of Total Score

# Total ScoreDepression Severity1-4Minimal depression

- 5-9 Mild depression
- 10-14 Moderate depression
- 15-19 Moderately severe depression
- 20-27 Severe depression

# Appendix C: Peripheral Neuropathy Evaluation Tool

**Lower Extremities** 

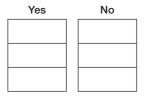


**PATIENT'S INTERVIEW** Ask your patient the following questions:

Question 1: Do you have any pain in your feet?

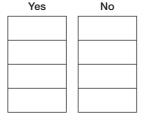


- Question 2: Does your pain have any of these characteristics?
  - a Burning?
  - b Freezing pain?
  - c Electric shock-type sensation?



Question 3: Do you have any of these symptoms in the area?

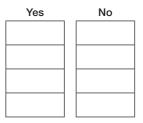
- a Tingling
- b Prickling
- c Numbness
- d Stinging/itching
- Question 4: Is the pain made worse with the touch of clothing or bed sheets?





#### Question 5: PATIENT'S ASSESSMENT

- a Hypoesthesia to touch
- b Hypoesthesia to prick
- c Extreme sensitivity to touch
- d Extreme sensitivity to prick






# Upper Extremities

**PATIENT'S INTERVIEW** Ask your patient the following questions:

Question 1: Do you have any pain in your hands?

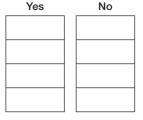


- Question 2: Does your pain have any of these characteristics?
  - a Burning?
  - b Freezing pain?
  - c Electric shock-type sensation?



# Question 3: Do you have any of these symptoms in the area?

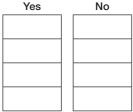
- a Tingling
- b Prickling
- c Numbness
- d Stinging/itching
- Question 4: Is the pain made worse with the touch of clothing or bed sheets?





#### Question 5: PATIENT'S ASSESSMENT

- a Hypoesthesia to touch
- b Hypoesthesia to prick
- c Extreme sensitivity to touch
- d Extreme sensitivity to prick



# Appendix D: Side Effect Monitoring Checklist

Symptom/complaint	1	2	3	4	5	6	7	8	9	10	11	12
Nausea												
Vomiting												
Abdominal pain												
Diarrhea												
Loss of appetite												
Fatigue												
Headache												
Dizziness												
Joint pain / arthralgia												
Muscle pain or cramping												
Vision changes / problem												
Hearing loss												
Ringing in ears / tinnitus												
Loss of balance												
Tingling/numbness (hands/feet)												
Insomnia or sleep problems												
Agitation / irritability												
Difficulty concentrating												
Feeling hopeless or depressed												
Suicidal thoughts												
Hallucinations												
Memory problems												
Confusion												
Lower limb swelling (edema)												
Frequent bruising / nose bleeds												
Irregular or racing heartbeat												
Skin rash or hives (urticaria)												
Yellowing of eyes (sclera)												
Seizure / convulsion												

NAME:	
MONTH:	REGIMEN:

13	14	15	16	17	18	19	20	21	22	23	24	25	26	27	28	29	30	31

